Lot 30



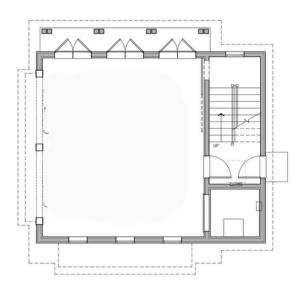
1925 SQ FT



2 Bed

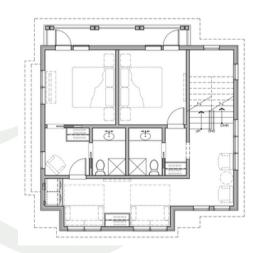


2 Full • 1 Half

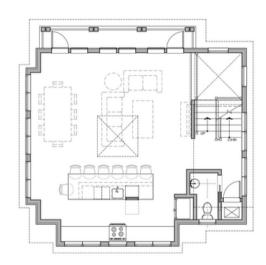




First Level



Second Level



Third Level



GRANITE POINTE



NOT FOR REGULATORY APPROVAL, PERMITTING OR CONSTRUCTION All drawings, specifications and other documents prepared by kissling architecture, inc. are instruments of service for use solely with respect to this project and shall not be used on other projects or for the completion of this project without the expressed written permission of kissling architecture, inc., james g. kissling, architect, shall be deemed author of these documents and shall retain all common law, statutory and other reserved rights, including copyrights.

DO NOT SCALE DRAWINGS.